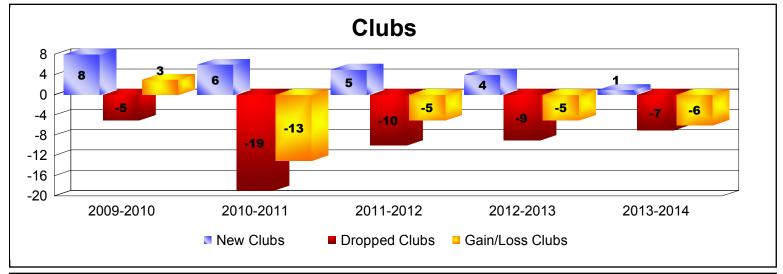
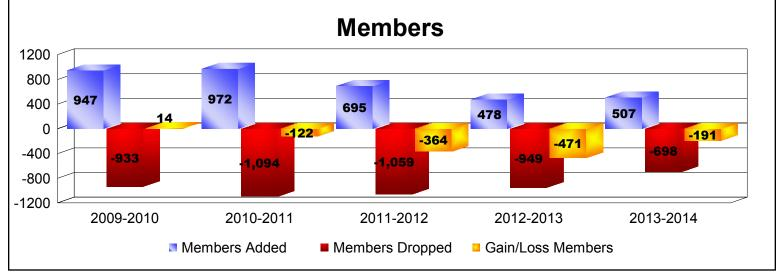
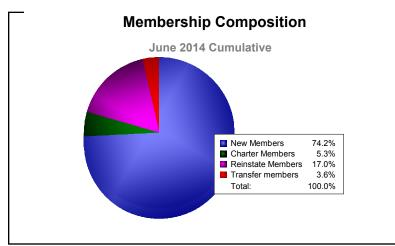
District 354 C

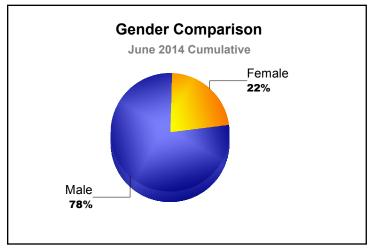
As of June 2014 Cumulative

Year	New Clubs	Dropped Clubs	Gain/ Loss Clubs	New Members	Charter Members	Reinstate Members	Transfer Members	Total Member Added	Total Members Dropped	Gain/ Loss Members
2009-2010	8	-5	3	670	225	27	25	947	-933	14
2010-2011	6	-19	-13	672	228	38	34	972	-1094	-122
2011-2012	5	-10	-5	452	195	39	9	695	-1059	-364
2012-2013	4	-9	-5	356	100	10	12	478	-949	-471
2013-2014	1	-7	-6	376	27	86	18	507	-698	-191
Average	5	-10	-5	505	155	40	20	720	-947	-227









MBR0065 Page 1 of 1 9/2/2014 12:30:48PM